












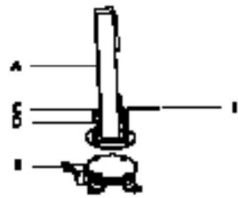
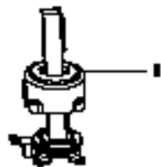


PART	PICTURE	QTY	PART	PICTURE	QTY
A		1	G		1
B		1	H		1
C	 (M8x13)	4	I		1
D	 (D8)	4	 <ul style="list-style-type: none"> <li> • When there is a strong wind (&gt;3bft) close the parasol to prevent it from falling.</li> <li>• When opening the parasol give it a little help by pulling the ribs a bit apart from each other by hand. Then open up the parasol.</li> <li> • Bij harde wind (&gt;3bft) sluiten om omvallen te voorkomen.</li> <li>• De parasol bij het openen een beetje helpen door de baleinen wat uit elkaar te trekken met de hand. Vervolgens opdraaien.</li> <li> • Bei starkem Wind (&gt;3bft) schließen, um ein Umfallen zu vermeiden.</li> <li>• Zur Unterstützung beim Öffnen des Sonnenschirms die Streben von Hand etwas auseinander ziehen. Danach aufdrehen.</li> </ul>		
E		1			
F		1			

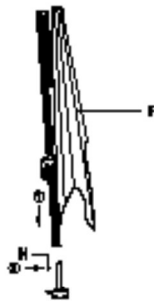
1



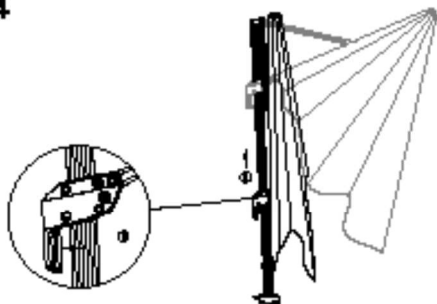
2



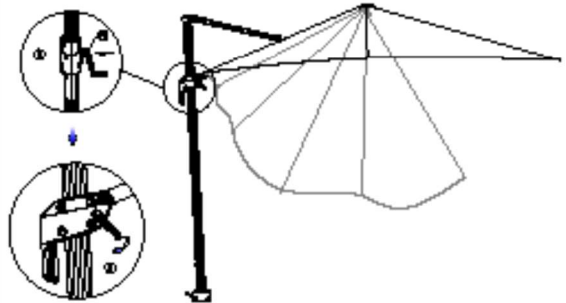
3



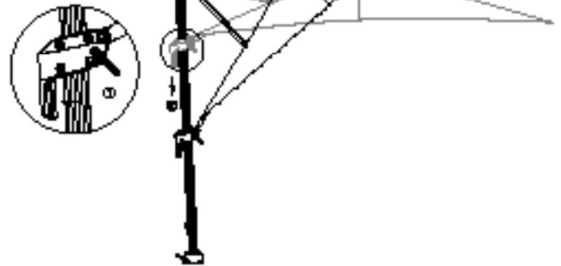
4



5



6



7

