

# DANCER LAMP

werkwaardig. werkwaardig.

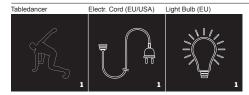
### **INSTALLATION MANUAL**

#### **DANCER LAMP**

The Dancer lamp is a dynamic table-lamp that creates an image of a moment frozen in time. The Dancer will turn any horizontal surface into a real dancefloor and will light up your interior.

The lamp is made of resin, is suitable for a E14 bulb (max 70W) and can be used on any horizontal surface. The Dancer lamp is only for indoor use, the dimensions are  $20 \times 21 \times 23$  cm (l x d x h).

#### **INSIDE THE BOX**

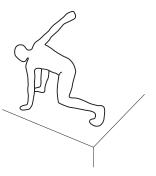


## **INSTALLATION MANUAL**


#### **STEPS TO FOLLOW**

1.

1.1 Place the Dancer on a horizontal surface. Be sure the distance between the Dancer and your electric connection does not exceed 150 cm.



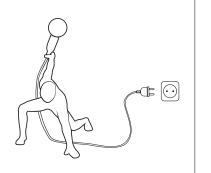
2.



- 2.1 Place the light bulb in the socket.
- 2.2 Attach the electrical cable to the Dancers hand.

3.

- 3.1 Plug your lamp into the electrical outlet.
- 3.2 Turn the switch on and enjoy!



werkwaardig.

werkwaardig.