GARDENA Deutschland GmbH 89070 Ulm

## Robotic Lawnmower Support/Installation Service

Telephone (0731) 490-6419 Telefax (0731) 490-389 Email service@gardena.com

## GARDENA smart system Support

Telephone (0731) 490-2690 Telefax (0731) 490-249 Email smart@gardena.de

## **GARDENA Service**

If you have any questions about the installation of the robotic lawnmower or you need further information, please contact us at www.gardena.com any time. There you will find detailed installation videos, answers to frequently asked questions and lots more information, facts and suggestions.

We reserve the right to make changes, including changes to products.

© GARDENA 2021


www.gardena.com/robotic www.gardena.com/smart

# **SILENO Robotic Lawnmowers** GARDENA

gardena.com

SILENO IIE

Water Control



# THE intelligent robotic lawnmower. SILENO.

The GARDENA SILENO Robotic Lawnmowers are developed with the help of 20 years of experience, this ensures that your lawn care is as easy and effortless as possible. Reliable and fully automatic. You can choose between models connected to GARDENA smart system or via Bluetooth<sup>®</sup> to be easily and safely controlled with your fingertips via the GARDENA smart or the GARDENA Bluetooth<sup>®</sup> App.

trans / JAHRE LANS

# Mowing with the mowing masters

SILENO. THE intelligent robotic lawnmower.



Fully connected to the GARDENA smart system. Your garden is

Get the full smart experience with



# **AI-PRECISE**

Better navigator, tackles the narrowest spaces and tightest corners with reliable precision







# **AUTO WEATHER & TERRAIN** SILENO works under all weather

conditions, rain or sunshine. Easy or complex lawns



# CORRIDOR CUT

Mowing even difficult or narrow passages from 60 cm is no problem for SILENO minimo, city and life thanks to the CorridorCut function. Due to a special mowing pattern the lawn is cut evenly.



# UNCOMPLICATED

Simply clean the SILENO minimo, city and life using your garden hose. And you are ready to go!

# CUSTOMISED

All models also have the SensorControl function: The intelligent cutting system automatically adjusts the mowing time based on grass growth.





With SpotCutting, a spiral mowing function ideal for hard-to-reach areas such as under trampolines or garden furniture.





6



# **FROST SENSOR**

As soon as the outside temperatures approach freezing, the schedule of the robotic lawnmower is suspended (SILENO minimo, city and life). This protects the lawn, as mowing damages the grass when it is frozen.









# FLEXIBLE How much should be cut? The cutting height can be adjusted flexibly.



# **Stay connected** to your Robotic Lawnmower

with smart system or Bluetooth® technologies

A full range of connected SILENOs for easy and intelligent control of your garden. With our new products featuring smart and Bluetooth® technology, GARDENA is beginning a new chapter and offering garden owners a comfortable solution for operating individual devices in their garden via App.



# EXACT

Proven technology provides precise results: Thanks to the GARDENA boundary wire, the robotic lawnmower knows exactly where to mow - down to the exact centimeter. The boundary wire and guide cable do not have to be buried and will be invisible after a few weeks as the grass grows over them.



## EasyApp Control

Easy way to connect your SILENO with the GARDENA App.



22

# EasyConfig

Easy and guided set up.

# Auto Schedule

SILENO knows exactly when to mow and how to mow your lawn.

# **Full Connect**



Fully connected to the GARDENA smart system: Water computers, irrigation devices, and pumps. You can control all devices in one go for a full automatized garden.



# **Smart Home**

Control your SILENO by voice using Alexa.



# **Plant Library**

Discover everything you need to know about the world of plants.

The Bluetooth® word mark and loops are repistered trademarks owned by Bluetooth SIG. Inc. and any use of such marks by GARDENA is under Other trademarks and trade names are those of their respective owner



# **EASY TO INSTALL**

Installation is as easy as ABC and can be completed quickly. See our installation films online for more information.







smart	Bluetooth®		
From anywhere	Up to 10 m		
$\checkmark$	$\checkmark$		
$\checkmark$	$\checkmark$		
$\checkmark$	_		
$\checkmark$	_		
$\checkmark$	_		
license.	On the next page you will find the corresponding Robotics		


# **Instant Control from anywhere**



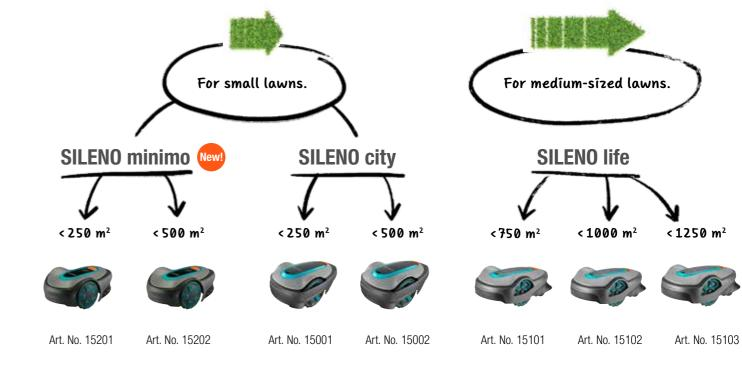
# Instant Control from up to 10 m

GARDENA Bluetooth® App

Control your SILENO with ease from any spot of your home or garden with up to 10 m distance. SILENO minimo, city and life are Bluetooth connected and settings are at hand with the GARDENA Bluetooth App. For SILENO city and life models, settings can also be done via a control pad directly on the mower.

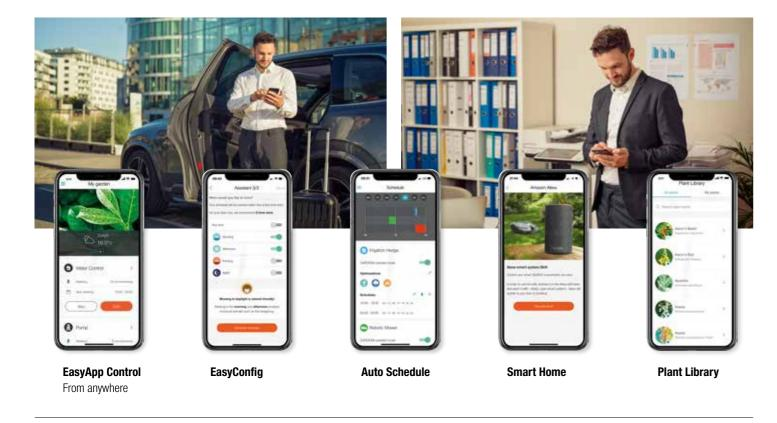


# Full range of SILENOs with GARDENA Bluetooth® App connection

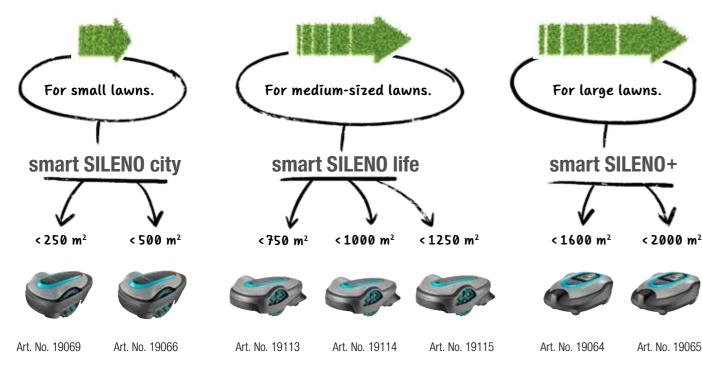


**GARDENA** smart App

Your entire garden is always at your fingertips with the free GARDENA smart App. Mowing the lawn and watering has never been so convenient. Even lights or other electrical devices in the garden are now easy to control. The GARDENA smart App is setting a new benchmark. New functions and services are constantly being added, making the app an essential companion in the garden.



Full range of smart SILENOs with GARDENA smart App connection







# **SILENO** minimo

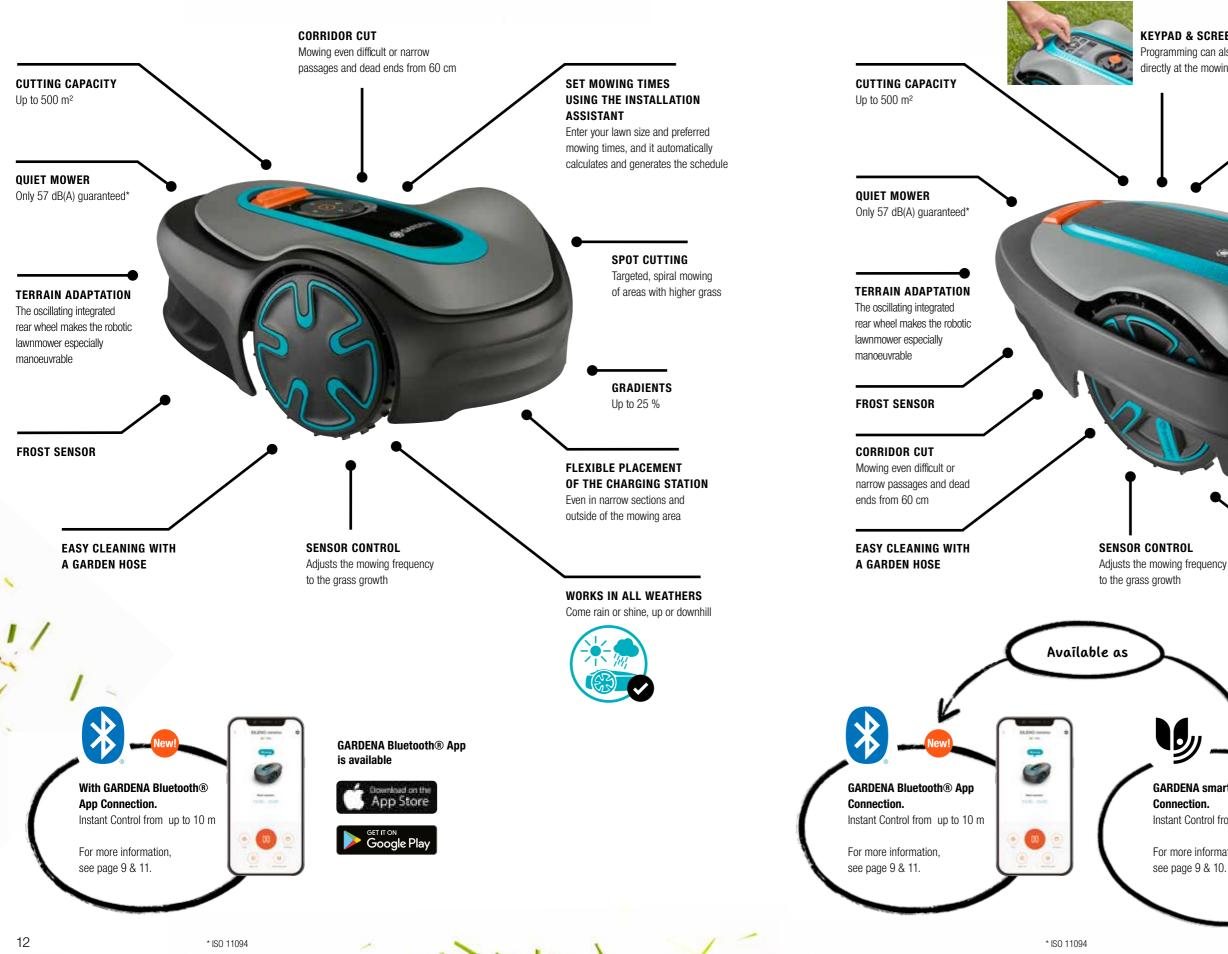
1 101

The silent mower for small lawns up to 500 m<sup>2</sup>



# **SILENO city**

Enjoy mowing small areas up to 500 m<sup>2</sup>







## **KEYPAD & SCREEN**

Programming can also be done directly at the mowing robot

## SET MOWING TIMES USING THE INSTALLATION ASSISTANT

Enter your lawn size and preferred mowing times, and it automatically calculates and generates the schedule



GRADIENTS Up to 35 %

## FLEXIBLE PLACEMENT **OF THE CHARGING STATION**

Even in narrow sections and outside of the mowing area

## WORKS IN ALL WEATHERS Come rain or shine, up or downhill



GARDENA smart App Connection. Instant Control from anywhere

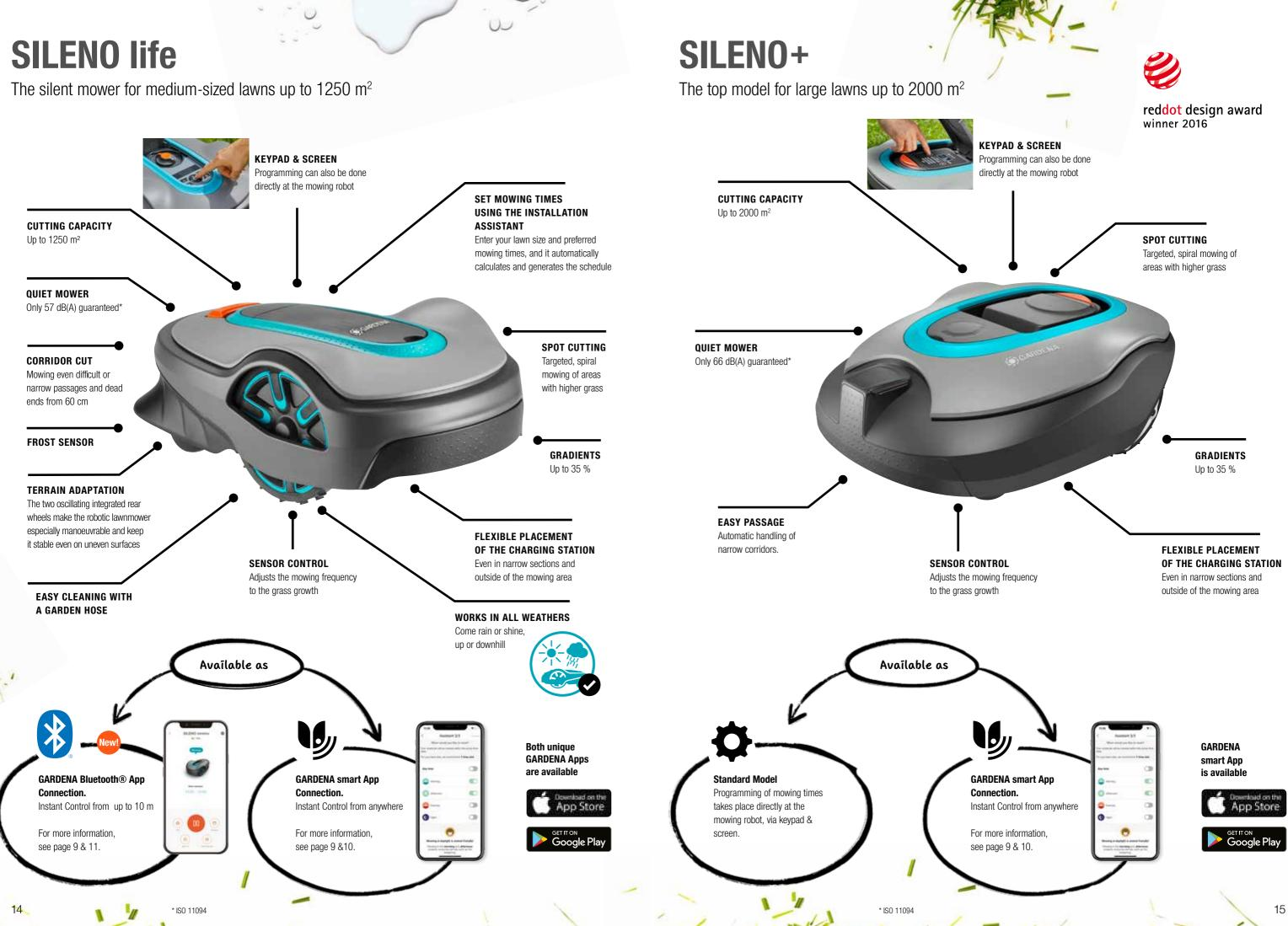
For more information, see page 9 & 10.



**Both unique GARDENA Apps** are available







# **Robotic lawnmowers at a glance**

# s For small lawns

	New!	New!		
Item description	SILENO minimo	SILENO minimo	SILENO city	SILENO city
Lawn area	Up to 250 m <sup>2</sup>	Up to 500 m <sup>2</sup>	Up to 250 m <sup>2</sup>	Up to 500 m <sup>2</sup>
Accessories	150 m boundary wire, 150 hooks, 4 couplers, 5 connectors	150 m boundary wire, 150 hooks, 4 couplers, 5 connectors	150 m boundary wire, 200 hooks, 4 couplers, 5 connectors	150 m boundary wire, 200 hooks, 4 couplers, 5 connectors
Settings on the keypad	-	-	•	•
Battery system	Lithium-ion battery	Lithium-ion battery	Lithium-ion battery	Lithium-ion battery
Max. gradient	Up to 25 %	Up to 25 %	Up to 35 %	Up to 35 %
Cutting height, adjustable	2–5 cm	2–5 cm	2–5 cm	2–5 cm
Weight	Approx. 6.5 kg	Approx. 6.5 kg	Approx. 7.3 kg	Approx. 7.3 kg
Security setting	PIN code	PIN code	PIN code	PIN code
Hose washable	•	•	•	•
Sound level, dB(A) (perceived)*	57 (dB)A	57 (dB)A	57 (dB)A	57 (dB)A
CorridorCut – mows very narrow corridors	•	•	•	•
Frost sensor	•	•	•	•
SpotCutting	•	•	•	•
Art. No. Bluetooth® Model 🚯	15201	15202	15001	15002
Art. No. smart Model	-	-	19069	19066

Which one is right for you? Discover the robotic lawnmower adviser at www.gardena.com/advisors

	M For medium-sized lawns				L For large lawns	
				Į	Į	
Item description	SILENO life	SILENO life	SILENO life	SILENO+	SILENO+	
Lawn area	Up to 750 m <sup>2</sup>	Up to 1000 m <sup>2</sup>	Up to 1250 m <sup>2</sup>	Up to 1600 m <sup>2</sup>	Up to 2000 m <sup>2</sup>	
Accessories	200 m boundary wire, 300 hooks, 4 couplers, 5 connectors	200 m boundary wire, 300 hooks, 4 couplers, 5 connectors	250 m boundary wire, 300 hooks, 4 couplers, 5 connectors	250 m boundary wire, 400 hooks, 4 couplers, 5 connectors, 9 spare blades	250 m boundary wire, 400 hooks, 4 couplers, 5 connectors, 9 spare blades	
Settings on the keypad	•	•	•	•	•	
Battery system	Lithium-ion battery	Lithium-ion battery	Lithium-ion battery	Lithium-ion battery	Lithium-ion battery	
Max. gradient	Up to 35 %	Up to 35 %				
Cutting height, adjustable	2–5 cm	2–5 cm	2–5 cm	2–6 cm	2–6 cm	
Weight	Approx. 8.3 kg	Approx. 8.3 kg	Approx. 8.3 kg	Approx. 9.6 kg	Approx. 9.6 kg	
Security setting	PIN code, alarm	PIN code, alarm	PIN code, alarm	PIN code, alarm	PIN code, alarm	
Hose washable	•	•	•	-	-	
Sound level, dB(A) (perceived)*	57 (dB)A	57 (dB)A	57 (dB)A	66 (dB)A	66 (dB)A	
CorridorCut – mows very narrow corridors	•	•	•	-	-	
Frost sensor	•	•	•	-	-	
SpotCutting	•	•	•	•	•	
Art. No. Standard Model 🔅	-	-	-	4055	4050	
Art. No. Bluetooth® Model 🚯	15101	15102	15103	-	_	
Art. No. smart Model 🛛 🕠	19113	19114	19115	19064	19065	

8 Control via GARDENA Bluetooth® App. Free to download, no subscription fees, available for smartphone and tablet. Requirements: Android or iOS smartphone or tablet with Bluetooth® function.

Control via GARDENA smart App. Free to download, no subscription fees, available for smartphone, tablet and web. Requirements: Wi-Fi router and internet access, smartphone, tablet or pc.

Standard Model: Programming takes place directly on the robot.

# Accessories





 House for Robotic Lawnmowers

 Suitable for

 SILENO minimo, SILENO city,

 smart SILENO city, SILENO life,

 smart SILENO life

 Art. No.
 15020

House for Robotic Lawnmowers Suitable for SILENO+, smart SILENO+





Storage Pouch Suitable for all robotic lawnmowers

Art. No.

Art. No. 4056

Suitable for all robotic

lawnmowers

Winter Cable Protection Box

4057

# Never leave your garden behind

GARDENA smart system that combines watering, lawn care and more – all in one intelligent system controlled by the GARDENA smart App.

# smart

nart

For more information and products visit www.gardena.com/smart

16



 Wall Bracket

 Suitable for

 SILENO minimo, SILENO city,

 smart SILENO city,

 SILENO life, smart SILENO life

 Art. No.
 4045



Wall Bracket Suitable for SILENO+, smart SILENO+

Art. No. 4042



Maintenance and Cleaning Kit Suitable for all robotic lawnmowers

Art. No. 4067



 Wheel Brushes

 Suitable for

 SILENO city, smart SILENO city,

 SILENO life, smart SILENO life

 Art. No.
 4030



# **Support and service**

How do you get a beautiful lawn and gain more time? With a robotic lawnmower. But which robotic lawnmower is the right one? What do I need to be aware of? Stay on the safe side with our service and warranty services.

Our service at a glance

# Frequently asked questions

Do you have a lot of questions? Find the answers in our online Robotic Lawnmower Support Centre.

# **Planning service**

# The right robotic lawnmower for any garden

We advise on the selection and help with the planning. Online advice can be found in the Robotic Lawnmower Support Centre or with our Robotic Lawnmower Service.

# Extended warranty/Service packages

# **Carefree mowing**

With the GARDENA extended warranty you are fully covered, and you can choose from various service packages to find the one that suits you best.

# Installation service

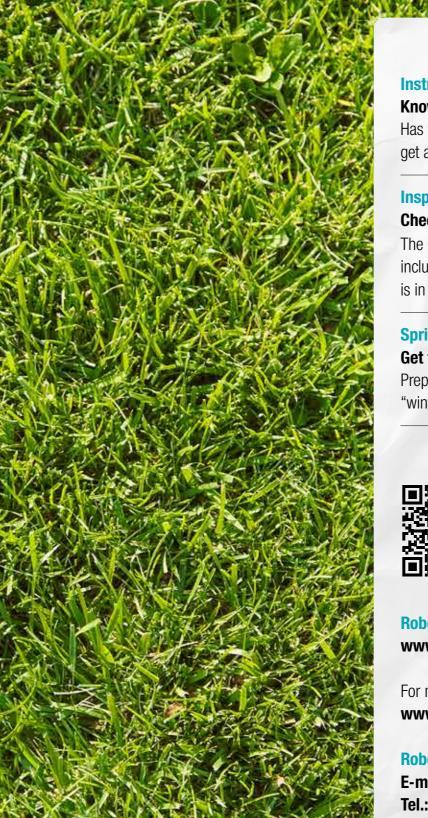
# Install and let it mow

It is easy to install a GARDENA robotic lawnmower. If you don't have time to do it yourself, let a professional do the job for a flat fee.

# **Installation films**

Here's how

Our installation films give you step-by-step instructions on how it's done.



## Instruction manuals Know more

Has the instruction manual disappeared? If you need more information, get answers to your questions in the Robotic Lawnmower Support Centre.

# **Inspection service**

Check-up for your robotic lawnmower The Comfort and Premium professional inspection services, including winter storage, make sure that your robotic lawnmower is in full working order ready for spring.

# Spring check



**Robotic Lawnmower Support Centre** www.gardena.com/robotic-support-center

For more inspiration and information on www.gardena.com/robotic

**Robotic Lawnmower Service** E-mail: service@gardena.com Tel.: +49 (0)731/ 490-6419 | Fax: +49 (0)731 490-389

# Get the robotic lawnmower ready for the new mowing season

Prepare the robotic lawnmower for the new season after its "winter sleep": Discover a guide to the spring check here.