

QUICK START GUIDE

Installing / Changing Battery

- · Restaue cás.
- Hold top and bottom of unit and pull apart to reveal battery conspartment (Image 1).
- Place 1 AAA battery (included) into battery compartment as indicated (image 2).
- Side/imap bottom using back into place.

NOTE: Prior to first use, test unit on small area. If sensitivity or aflergic reactions occur, discontinue use annealistics.

How to Use

- Side switch to DN position (Image 3). Light will term on.
- Use on clean, dry skin. Pull skin tight and move in small, circular motions (Image 4).

MOTE: It is normal for hair removel head to become sepre with use:

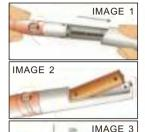
For Optimal Results


- Use on clean and completely dry skin with no cream or committees than.
- Pull skin tight and move in small, circular motions (Image 4).
- + If unit begins to slove down, clean head of hair residue.
- . If unit is still running slow, change hattery.
- It is represal for skin to appear red immediately after use due to pressure and friction applied.

Cleaning (Be sure unit is off)

- After each use, clean head with included brush.
- Twist head counter-clockwise and lift off Smage St.
- Carefully remove white stern (c) from head. Image 6AL







- Gently brush away hair residue on stem (c) and cutting ourface (d) [Image 6A).
 - Use brush inside head (Image 68).
- Replace stem (i) inside head (Image St.
- Place head back on unit and twist clockwise until it locks back in place.




QUICK START GUIDE


Install battery: Hold top and bottom of unit and pull apart (Image 1).



Turn Unit On: Slide switch to ON position (Image 2).



To Remove Hair: Use on clean, dry skin. Pull skin tight and move in small, circular motions (Image 3).



Caution

the committee promoted are in the control of the response they are better committee on the control of the response (the control of protected data, pages assumed as if you are empressed by belondon. On protecting and it for a response Si na Supan d'Indiana da Assina na mana

District of Additional according to all particular to a requisitors.

55. 6 International Parison); Freding

RETainment:

No device conglise with year () of the PCI, flake. Operation is subject to the following two problems; (1) this device may not supply actually actually according to the device record accept any anotherous society, actually providences that may use underlied a postular.