

AQUARIUM LED LIGHT

Operation Manual

光捷 5 号水族灯-说明书



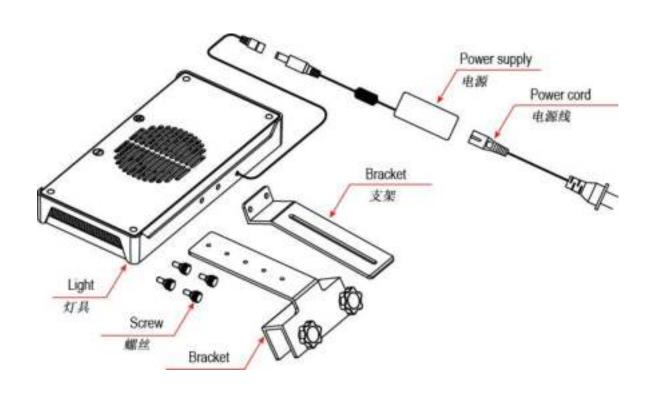
Dear Customer, Thank you for purchasing our product. For optimum performance and safety, please read these instructions carefully.

亲爱的用户,感谢您购买我们的产品。为了使用及安全,请仔细阅读此说明书。

| ser Memo: |
|--------------------------|
| ate of purchase: |
| ealer name:(名称) |
| ealer address:(地址) |
| ealer website:(网址) |
| ealer Email: (邮箱) |
| ealer phone No.: (电话) |

Please check the content in the package.

请检查所有的配件是否齐全。



1. Light (灯具) 1 unit (台)

2. Power supply (电源) 1 unit (个)

3. Power cord (电源线) 1 Pcs (根)

4. Bracket (支架) 1 unit (套)

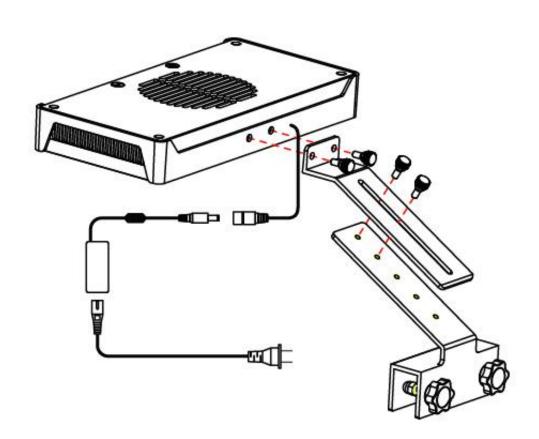
5. Screw (螺丝) 1 unit (包)

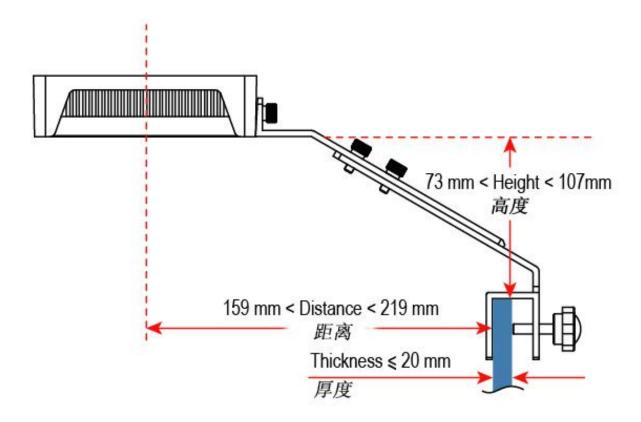
On safety / 安全事项

- The power supply cords should be routed so that they are not likely to be walked on or pinched by items placed upon or against them. Never take hold of the plug or cord if your hand is wet, and always grasp the plug when connecting or disconnecting it.
- Install indoor only, and use the attachments, mounting frames, hanging kit and accessories provided and specified by the manufacturer.
- Never look directly at the LED bulbs when you switch on the system. Incorrect use of this apparatus will increase eye hazard.
- Clean only with dry cloth.
- 确保电源及电源线不被其它物件压住。切误在手有水的情况下拔插电源插头。
- 室内使用,及请使用厂家提供的配件。
- 当灯具运行时,请不要直视灯珠,以免给您的眼睛带来伤害。
- 请使用干毛巾清洁灯具。

Mounting / 安装

1.

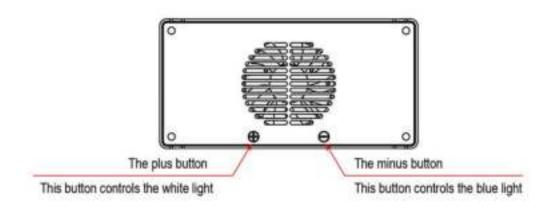




Instruction / 使用方法:

1. Turn on / Turn off 开、关灯


Click the ● and Θ at the same time to turn off or turn on the light. 同时按下 ● 和 Θ 号键即可打开或关闭灯具。



2. Single channel control / 控制单个通道

Click the \oplus to strengthen the white light intensity and press the Θ to weaken the blue light intensity.

按 ● 号键可调节白色灯珠的亮暗,按 ● 号键可调节蓝色灯珠的亮暗。



3. Adjust the light intensity of two channels together / 同时调节两路通道的亮暗

Long press the \oplus to strengthen the white and blue light intensity at the same time and long press the \ominus to weaken the white and blue light intensity.

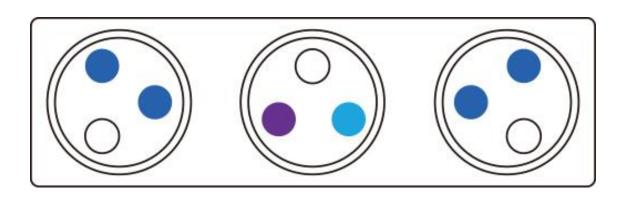
长按 ● 号键可使两路灯珠越来越亮,长按 Θ 键可使两路灯珠越来越暗。



Product parameter / 产品参数

| Product parameter: | | | | | | | |
|--------------------|------------|---------------------|--------------|--|--|--|--|
| LED brand | CREE | Dimension | 220X110X30mm | | | | |
| LEDs quantity | 9 pcs | Suitable for | 30~50cm | | | | |
| Single LED wattage | 3 W | Shell material | E-Plastic | | | | |
| Max power | 30 W | Shell color | Black | | | | |
| Input voltage | 100-240VAC | Working temperature | 0°C to 40°C | | | | |
| Working frequency | 50/60Hz | Storage temperature | -10℃ to 50℃ | | | | |

LED layout / 灯珠分布图:



● Epileds Viole 斐济紫

O Cree White 白色

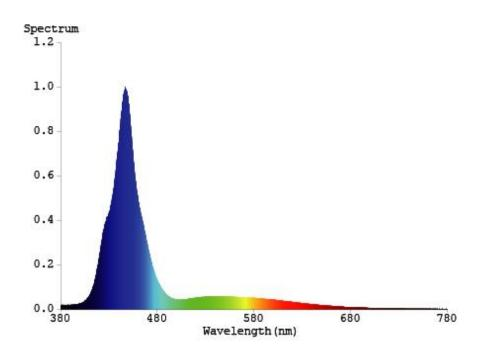
Cree Blue 蓝色

● Cree Royal blue 宝蓝色

Spectrum / 光谱

Professional led layout, display corals' color well and grow coral well, Strong penetrating power, soft mixed color effect, good corals' color display and great corals growth effect.

专业的 LED 布局,尽显珊瑚的色彩,珊瑚生长良好,穿透力强,柔和的混合色效果,良好的珊瑚颜色和珊瑚生长效果。

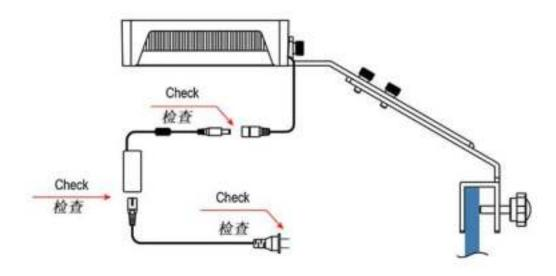


FAQ & Solutions /常见问题:

1. The light can not be turned on /灯具不亮

Answer: Please check whether the circuit is properly connected.

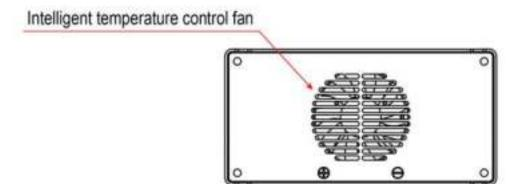
回答:请按图检查几个位置的否连接好。



2. The fan does not work / 风扇不工作

Answer: The fan will not work if the lights' temperature is not high enough since the light is equiped with intelligent temperature control fan.

回答:此风扇智能温控风扇,当温度没能达到一定时,风扇不会启动,环保节能。



ACCAQUA undertakes to repair or, at our option, replace the defective part free of charge -always provided the product has been installed correctly, is used for the purpose that was intended by us, is used in accordance with the operating instructions and is returned to us carriage paid. The warranty term is not applicable on the all consumable products.

Proof of Purchase is required by presentation of an original invoice or receipt indicating the dealer's name, the model number and date of purchase, or a Guarantee Card if appropriate. This warranty may not apply if any model or production number has been altered, deleted or removed, unauthorized persons or organizations have executed repairs, modifications or alterations, or damage is caused by accident, misuse or neglect.

We regret we are unable to accept any liability for any consequential loss. Please note that the product is not defective under the terms of this warranty where the product, or any of its component parts, was not originally designed and / or manufactured for the market in which it is used. These statements do not affect your statutory rights as a customer.

If your Acc-smart technology limited product does not appear to be working correctly or appears to be defective please contact your dealer in the first instance.

Before calling your dealer please ensure you have read and understood the operating instructions. If you have any questions your dealer cannot answer please contact us.

| Our policy is one of continual technical improvement and we reserve the right to modify and adjust the specification of our products without prior notification. | | | | | | |
|--|------|--|--|--|--|--|
| | | | | | | |
| | | | | | | |
| | | | | | | |
| | | | | | | |
| | | | | | | |
| | | | | | | |
| | | | | | | |
| Note: | | | | | | |
| More information ,please visit and check our Www.asaquariumlight.com | /EB: | | | | | |