Photo documentation Page 1 of 29 Report No.: 64.111.18.03196.04 Rev.02

Model No.: MDDF-16DEN7-QA3, MDDF3-16DEN7-QA3, MDDF4-16DEN7-QA3, MDDF5-16DEN7-QA3, MDDF6-16DEN7-QA3, MDDF-20DEN7-QA3, MDDF2-20DEN7-QA3, MDDF3-20DEN7-QA3, MDDF4-20DEN7-QA3, MDDF5-20DEN7-QA3, MDDF6-20DEN7-QA3





Photo documentation Page 2 of 29 Report No.: 64.111.18.03196.04 Rev.02





Photo documentation Page 3 of 29 Report No.: 64.111.18.03196.04 Rev.02






Photo documentation Page 4 of 29 Report No.: 64.111.18.03196.04 Rev.02

Details of:	Appearance of unit (without cover) for all models
View:	
☐ General	
Front	
Rear	
Right	
Left	•
Птор	
Bottom	Drain outlet




Photo documentation Page 5 of 29 Report No.: 64.111.18.03196.04 Rev.02







Photo documentation Page 6 of 29 Report No.: 64.111.18.03196.04 Rev.02

Details of:	Inside of unit for all models (with alternative condenser and evaporator)
View:	
☐ General	
☐ Front	
Rear	
Right	
Left	
□ Тор	
Bottom	


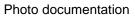




Photo documentation Page 7 of 29 Report No.: 64.111.18.03196.04 Rev.02

Optional WIFI module for all models
CE N. SK102 CE N. SK102 Fee to : And Sk102 Fee to :







Report No.: 64.111.18.03196.04 Rev.02







Photo documentation Page 9 of 29 Report No.: 64.111.18.03196.04 Rev.02

Details of:	Inside of unit for all models (with optional plasma generator)
	Jensey Committee
View:	
☐ General	
☐ Front	
Rear	F Comments of the comments of
Right	
Left	
□Тор	
☐ Bottom	





Report No.: 64.111.18.03196.04 Rev.02

View:
General

Front
Rear

Right

Left

Top

Bottom

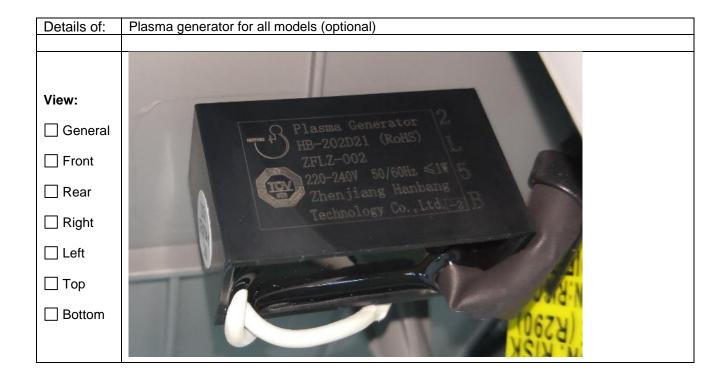




Photo documentation Page 11 of 29 Report No.: 64.111.18.03196.04 Rev.02

Details of:	Controller for all models
View: General Front Rear Right Left Top Bottom	TOUR STATE OF THE PARTY OF THE






Photo documentation Page 12 of 29 Report No.: 64.111.18.03196.04 Rev.02

Details of:	Alternative controller for all models
View:	
☐ General	
Front	
Rear	
Right	AE207143 50 000 50 50 50 50 50 50 50 50 50 50 50
Left	19 13 18 94U-0 BL2 1 1 1 1 1 1 1 1 1 1 1 1 1 1 1 1 1 1 1
Птор	19214-20779 Oct Hamistry Con
Bottom	






Photo documentation Page 13 of 29 Report No.: 64.111.18.03196.04 Rev.02

Details of:	Alternative controller for all models
View: General Front Rear Right Left Top Bottom	Alternative Controller for all models




Photo documentation Page 14 of 29 Report No.: 64.111.18.03196.04 Rev.02

Details of:	Alternative controller for all models
View: General Front Rear Right Left Top Bottom	These relay and pin are for optional plasma generator. if there is no plasma generator in the product, this relay will not exist This pin is for optional WiFi module, if there is no WiFi module in the product, this relay will not exist






Photo documentation Page 15 of 29 Report No.: 64.111.18.03196.04 Rev.02







Photo documentation Page 16 of 29 Report No.: 64.111.18.03196.04 Rev.02

View: General Front Rear Right Left Dop Bottom





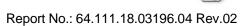


Photo documentation Page 17 of 29 Report No.: 64.111.18.03196.04 Rev.02



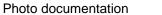


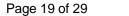



















Photo documentation Page 20 of 29 Report No.: 6





Photo documentation Page 21 of 29 Report No.: 64.111.18.03196.04 Rev.02





☐ Bottom

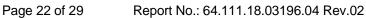








Photo documentation Page 23 of 29 Report No.: 64.111.18.03196.04 Rev.02







Report No.: 64.111.18.03196.04 Rev.02

Details of: Appearance of unit (top view) for MDDF4-16DEN7-QA3 and MDDF4-20DEN7-QA3

View:
General
Front
Rear
Right
Left
Dop
Bottom




Photo documentation Page 25 of 29 Report No.: 64.111.18.03196.04 Rev.02











Photo documentation Page 27 of 29 Report No.: 64.111.18.03196.04 Rev.02

Details of:	Appearance of unit (back view) for MDDF5-16DEN7-QA3 and MDDF5-20DEN7-QA3
View: General Front Rear Right Left Top Bottom	



Photo documentation Page 28 of 29 Report No.: 64.111.18.03196.04 Rev.02





